SAUNDERS



# **COMPREHENSIVE REVIEW** for the

# NCLEX-RN EXAMINATION

## Linda Anne Silvestri, PhD, RN, FAAN

Nursing Instructor University of Nevada, Las Vegas Las Vegas, Nevada

President and Owner Nursing Reviews, Inc. Henderson, Nevada

Director and Owner Professional Nursing Seminars, Inc. Henderson, Nevada

Elsevier

Next Generation NCLEX® (NGN) Consultant and Subject Matter Expert

# Angela E. Silvestri, PhD, APRN, FNP-BC,

Associate Professor and BSN Program Director University A Nevada, Las Vegas Las Vegas, Acvada

President
Clinical Judem ... rest-Taking Strategy Creator
Nurse Prep, LLC
Henderson, Nevada

Elsevier

Next Generation NCLEX® (NGN) Subject Matter Expert

Associate Editor

# Jessica Grimm, DNP, APRN, ACNP-BC, CNE

Associate Professor of Nursing
Touro University Nevada
Henderson, Nevada
Assistant Professor of Anesthesia and
Perioperative Medicine
Oregon Health State University
Portland, Oregon





## **Contents**

## Unit I

## NCLEX-RN® Exam Preparation, 1

- 1 Clinical Judgment and the Next Generation NCLEX (NGN)-RN® Examination, 2
- 2 Self-Efficacy and Pathways to Success, 17
- 3 The NCLEX-RN® Examination from Graduate's Perspective, 22
- 4 Clinical Judgment and Test-Taking Strategies, 24

#### Unit II

## Professional Standards in Nursing, 38

- 5 Population Health Nursing, 40
- **6** Ethical and Legal Issues, 53
- 7 Prioritizing Client Care: Leadership, Delegation, and Emergency Response Planning, 68

#### **Unit III**

## Foundations of Care, 85

- 8 Fluids and Electrolytes, 88
- 9 Acid-Base Balance, 106
- 10 Vital Signs and Laboratory Reference Intervals, 116
- 11 Nutrition, 132
- 12 Health and Physical Assessment of the Adult Client, 143
- 13 Safety and Infection Control, 166
- 14 Medication Administration and Intravenous Therapies, 178
- 15 Perioperative Nursing Care, 189
- 16 Hygiene, Mobility, and Skin Integrity, 204
- 17 Urinary and Bowel Elimination, 218

## **Unit IV**

# Growth and Development Across the Life Span, 234

- 18 Theories of Growth and Development, 236
- 19 Growth, Development, and Stages of Life, 244
- 20 Care of the Older Client, 266

## Unit V

## Maternity Nursing, 275

- 21 Reproductive System, 277
- Prenatal Period, 285
- Risk Conditions Related to Pregnancy, 300
- Labor and Birth, 323
- Problems with Labor and Birth, 336
- Postpartum Period, 343
- 27 Prstpartum Complications, 350
- of the Newborn, 358
- 29 Muternity and Newborn Medications, 380

#### Unit XI

## Pediatric Nursing, 391

- 30 Integumentary Problems, 392
- 31 Hematological Problems, 399
- 32 Oncological Problems, 406
- 33 Metabolic and Endocrine Problems, 416
- 34 Gastrointestinal Problems, 425
- 35 Eye, Ear, and Throat Problems, 444
- 36 Respiratory Problems, 451
- 37 Cardiovascular Problems, 467
- 38 Renal and Genitourinary Problems, 479
- 39 Neurological and Cognitive Problems, 487
- 40 Musculoskeletal Problems, 498
- 41 Immune Problems and Infectious Diseases, 507
- **42** Pediatric Medication Administration and Calculations, *520*

#### **Unit VII**

# Integumentary Problems of the Adult Client, 527

- 43 Integumentary Problems, 528
- 44 Integumentary Medications, 538

#### **Unit VIII**

# Oncological and Hematological Problems of the Adult Client, 547

- 45 Oncological and Hematological Problems, 549
- 46 Oncological and Hematological Medications, 587

#### **Unit IX**

## Endocrine Problems of the Adult Clent, 598

- 47 Endocrine Problems, 599
- 48 Endocrine Medications, 626

#### Unit X

# Gastrointestinal Problems of the Adult Client, 641

- 49 Gastrointestinal Problems, 643
- 50 Gastrointestinal Medications, 671

#### Unit XI

# Respiratory Problems of the Adult Client, 679

- 51 Respiratory Problems, 680
- 52 Respiratory Medications, 701

#### **Unit XII**

# Cardiovascular Problems of the Adult Client, 719

- 53 Cardiovascular Problems, 720
- 54 Cardiovascular Medications, 760

#### Unit XIII

# Renal and Urinary Problems of the Adult Client, 778

- 55 Renal and Urinary Problems, 779
- 56 Renal and Urinary Medications, 811

## **Unit XIV**

# Eye and Ear Problems of the Adult Client, 821

- 57 Eye and Ear Problems, 822
- 58 Eye and Ear Medications, 842

#### **Unit XV**

# Neurological Problems of the Adult Client, 852

- 59 Neurological Problems, 853
- 60 Neurological Medications, 877

#### Unit XVI

# Musculoskeletal Problems of the Adult Client, 888

- 61 Musculoskeletal Problems, 889
- 62 Musculoskeletal Medications, 910

#### Unit XVII

## Immune Problems of the Adult

- Client, 918
- Immune Problems, 919
- 6 Immune Medications, 933

## Unit XVIII

# Mental Health Problems of the Adult Client, 920

- Foundation of Psychiatric Mental Health Nursing, 941
- 66 Mental Health Problems, 954
- 67 Addictions, 975
- **68** Crisis Theory and Intervention, 987
- **69** Psychotherapeutic Medications, 1001

#### Unit XIX

## Complex Care, 1015

70 Complex Care, 1017

References, 1088 Index, 1090

- 4. Late decelerations of the fetal heart rate
- 5. Early decelerations of the fetal heart rate
- **2.** A pregnant client is receiving magnesium sulfate for the management of preeclampsia. The nurse determines that the client is experiencing toxicity from the medication if which findings are noted on assessment? **Select all that apply.** 
  - 1. Proteinuria of 3+
  - 2. Respirations of 10 breaths per minute
  - 3. Presence of deep tendon reflexes
  - 4. Urine output of 20 mL in an hour
  - **5.** Serum magnesium level of 4 mEq/L (2 mmol/L)
- **3.** The nurse asks a nursing student to describe the procedure for administering erythrogycin ointment to the eyes of a newborn. Which student statement indicates that **further teaching** is **acceled** about administration of the eye medication:
  - 1. "I will flush the eyes after instilling the ointment."
  - 2. "I will clean the newborn's eyes before instilling ointment."
  - **3.** "I need to administer the eye ointment within 1 hour after delivery."
  - **4.** "I will instill the eye ointment into each of the newborn's conjunctival sacs."
- **4.** A client in preterm labor (31 weeks) who is dilated to 4 cm has been started on magnesium sulfate, and contractions have stopped. If the client's labor can be inhibited for the next 48 hours, the nurse anticipates a prescription for which medication?
  - 1. Nalbuphine
  - 2. Betamethasone
  - **3.** Rh<sub>o</sub>(D) immune globulin
  - 4. Dinoprostone vaginal insert
- **5.** Methylergonovine is prescribed for a client to treat postpartum hemorrhage. Before administration of methylergonovine, what is the **priority** assessment?
  - **1.** Uterine tone
  - 2. Blood pressure
  - 3. Amount of lochia
  - 4. Deep tendon reflexes

- **6.** The nurse is preparing to administer exogenous surfactant to a premature infant who has respiratory distress syndrome. The nurse prepares to administer the medication by which route?
  - 1. Intradermal
  - 2. Intratracheal
  - 3. Subcutaneous
  - 4. Intramuscular
- **7.** An opioid analgesic is administered to a client in labor. The nurse assigned to care for the client ensures that which medication is readily accessible in the event that respiratory depression occurs?
  - 1. Naloxone
  - 2. Morphine sulfate
  - 3. Betamethasone
  - 4. Hydromorphone hydrochloride
- **8.** Rh<sub>o</sub>(D) immune globulin is prescribed for a client after delivery, and the nurse provides information to the client about the purpose of the medication. The nurse determines that the client understands the purpose if the client states that it will protect the next baby from which condition?
  - 1. Having Rh-positive blood
  - 2. Developing a rubella infection
  - 3. Developing physiological jaundice
  - 4. Being affected by Rh incompatibility
- 9. Methylergonovine is prescribed for a client with postpartum hemorrhage. Before administering the medication, the nurse would contact the obstetrician who prescribed the medication if which conditions documented in the client's medical history?
  - Typotension
  - 2. Hypothyroidism
  - i piab ites mellitus
  - 4. Peripheral vascular disease
- **10.** The nurs of monitoring a client in preterm labor who is receiving intravenous magnesium sulfate. The nurse would monitor for which adverse effects of this medication? **Select all that apply**.
  - □ 1. Flushing
  - **2.** Hypertension
  - ☐ 3. Increased urine output
  - 4. Depressed respirations
  - 5. Extreme muscle weakness
  - 6. Hyperactive deep tendon reflexes

between the diagnosis, respiratory distress syndrome, and the correct option, intratracheal.

**Reference:** Lowdermilk, D., Perry, S., Cashion, K., Alden, K., & Olshansky, E. (2020). *Maternity & women's health care.* (12th ed.). St. Louis: Elsevier. pp. 739-740.

#### 7. Answer: 1

**Rationale:** Opioid analgesics may be prescribed to relieve moderate to severe pain associated with labor. Opioid toxicity can occur and cause respiratory depression. Naloxone is an opioid antagonist, which reverses the effects of opioids and is given for respiratory depression. Morphine sulfate and hydromorphone hydrochloride are opioid analgesics. Betamethasone is a corticosteroid administered to enhance fetal lung maturity.

**Test-Taking Strategy:** Focus on the **subject**, the antidote for respiratory depression. Eliminate option 2 and 4 first because they are **comparable or alike** and are opioid analgesics. Next, eliminate option 3, knowing that this means ion is a corticosteroid

**Reference:** Lowdermilk, D., Perry, S., Cashion .... Alden, K., & Olshansky, E. (2020). *Maternity & women's he....h* are. (12th ed.). St. Louis: Elsevier. p. 345.

#### 8. Answer: 4

**Rationale:** Rh incompatibility can occur when an Phnegative birthing parent becomes sensitized to the Rh anugen. Sensitization may develop when an Rh-negative birthing parent becomes pregnant with a fetus that is Rh positive. During pregnancy and at delivery, some of the fetus's Rh-positive blood can enter the client's circulation, causing the client's immune system to form antibodies against Rh-positive blood. Administration of Rh<sub>o</sub>(D) immune globulin prevents the client from developing antibodies against Rh-positive blood by providing passive antibody protection against the Rh antigen. **Test-Taking Strategy:** Note the **subject**, the purpose of Rh<sub>o</sub>(D) immune globulin. Noting the relationship between the name of the medication, Rh<sub>o</sub>(D) immune globulin, and

the word *incompatibility* in the correct option will direct you to this option.

**Reference:** Murray, S., McKinney, E., Holub, K., & Jones, R. (2019). Foundations of maternal-newborn and women's health nursing. (7th ed.). St. Louis: Elsevier. pp. 231-232.

#### 9. Answer: 4

**Rationale:** Methylergonovine is an ergot alkaloid used to treat postpartum hemorrhage. Ergot alkaloids are contraindicated in clients with significant cardiovascular disease, peripheral vascular disease, hypertension, preeclampsia, or eclampsia. These conditions are worsened by the vasoconstrictive effects of the ergot alkaloids. Options 1, 2, and 3 are not contraindications related to the use of ergot alkaloids.

**Test-Taking Strategy:** Focus on the **subject**, the purpose, action, and contraindications of methylergonovine. Recalling that ergot alkaloids produce vasoconstriction will direct you to the correct option.

**Reference:** Murray, S., McKinney, E., Holub, K., & Jones, R. (2019). Foundations of maternal-newborn and women's health nursing. (7th ed.). St. Louis: Elsevier. p. 498.

#### 10. Answer: 1, 4, 5

**Rationale:** Magnesium sulfate is a central nervous system depressant and relaxes smooth muscle, including the uterus. It is used to halt preterm labor contractions and is used for preeclamptic clients to prevent seizures. Adverse effects include flushing, depressed respirations, depressed deep tendon reflexes, hypotension, extreme muscle weakness, decreased urine output, pulmonary edema, and elevated serum magnesium levels.

**.est-Taking Strategy:** Focus on the **subject**, adverse effects of macrosium sulfate. Recalling that this medication is a central nervous system depressant that relaxes smooth muscle will a sist, ou in choosing the correct options.

Ref Lowdermilk, D., Perry, S., Cashion, K., Alden, K., & Olshamory, E. (2020). Maternity & women's health care. (12th ed.) S. Louis: Elsevier. p. 687.

#### **BOX 30.3** Assessment Findings: Scabies

- Pruritic papular rash
- Burrows into the skin (fine grayish red lines that may be difficult to see)



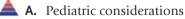
FIG. 30.2 Scabies rash on an infant. (From Calen et 7, 1993. Courtesy Dr. Steve Estes.)

- **9.** Anti-itch topical treatment may be necessary, and antibiotics may be prescribed if a secondary infection develops.
- V. Burn Injuries (see Clinical Judgment: Take Action Box)

# CLINICAL JUDGMENT: TAKE ACTION

A nurse is called to a neighbor's house when the neighbor frantically screams that their toddler climbed on a chair and spilled a bowl of hot soup on their chest. The actions that the nurse would take include the following:

- Protect the child from further harm and stop the burning process.
- Assess for a patent airway.
- Begin resuscitation measures if necessary using CAB compressions, airway, and breathing.
- Remove burned clothing and other restrictive items if not stuck to the skin.
- Cool the burned area under cool (not cold) running water or apply a clean cool, wet compress until the pain eases.
- Cover the wound with a clean cloth (sterile dressings are used on arrival to the health care facility).
- Keep the child warm.
- Call emergency medical services as soon as possible for transporting the child to the emergency department.



**1.** Very young children who have been burned severely have a higher mortality rate than older children and adults with comparable burns.

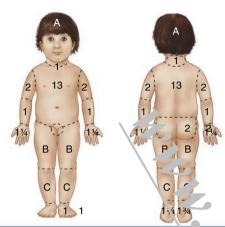
- **2.** Lower burn temperatures and shorter exposure to heat can cause a more severe burn in a child than in an adult, because a child's skin is thinner.
- **3.** The degree of pain experienced by the child and the ability to communicate it are different than in an adult with the same exposure.
- **4.** Severely burned children are at increased risk for fluid and heat loss, dehydration, and metabolic acidosis compared with adults.
- **5.** The higher proportion of body fluid to body mass in children increases the risk of cardiovascular problems.
- **6.** Burns involving more than 10% of the total body surface area require some form of fluid resuscitation.
- 7. Infants and children are at increased risk for protein and calorie deficiency because they have smaller muscle mass and less body fat than adults.
- **8.** Scarring is more severe in a child; disturbed body image is a distinct issue for a child or adolescent, especially as **growth** continues.
- **9.** An immature immune system presents an increased risk of infection for infants and young children.
- **10.** A delay in growth may occur after a burn.
- **B.** Extent of burn injury
  - 1. The rule of nines, used for adults with burn injuries, gives an inaccurate estimate in children because of the difference in body proportions between children and adults.
  - In a pediatric client, the extent of the burn is exsed as a percentage of the total body surface a, using age-related charts (Fig. 30.3).
- **C.** Nuil replacement therapy

To dete mine the adequacy of fluid resuscitation, vital signs ' ecially heart rate), urine output, adequacy of capillary fluing, and sensorium status are assessed.

- **1.** Fluid replacement is necessary during the initial 24-hour period after burn injury because of the fluid shifts that occur as a result of the injury.
- 2. Several formulas are available to calculate the child's fluid needs, and the formula used depends on the primary health care provider's preference.
- 3. Crystalloid solutions are likely to be prescribed during the initial phase of therapy; colloid solutions such as albumin, Plasma-Lyte (combined electrolyte solution), or fresh-frozen plasma are useful in maintaining plasma volume.





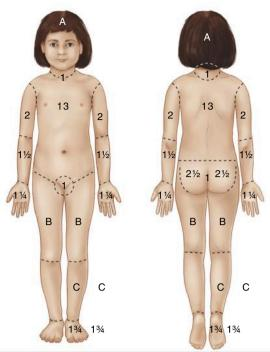


| RELATIVE PERCENTAGES OF AREAS AFFECTED BY GROWTH  |                |                |               |  |
|---|----------------|----------------|---------------|--|
| AREA  | BIRTH          | AGE 1 YR       | AGE Just      |  |
| A = $\frac{1}{2}$ of head<br>B = $\frac{1}{2}$ of one thigh<br>C = $\frac{1}{2}$ of one leg | 9½<br>2¾<br>2½ | 8½<br>3¼<br>2½ | 6½<br>4<br>2¾ |  |

FIG. 30.3 Estimation of distribution of burns in chir .... A, Children from birth to age 5 years. B, Older children.

## PRACTICE QUESTIONS

- **1.** The nurse is monitoring a child with burns during treatment. Which assessment provides the **most** accurate guide to determine the adequacy of fluid resuscitation?
  - 1. Skin turgor
  - 2. Level of edema at burn site
  - 3. Adequacy of capillary filling
  - 4. Amount of fluid tolerated in 24 hours
- **2.** The parent of a 3-year-old child arrives at a clinic and tells the nurse that the child has been scratching the skin continuously and has developed a rash. The nurse assesses the child and suspects the presence of scabies. The nurse bases this suspicion on which finding noted on assessment of the child's skin?
  - 1. Fine grayish red lines
  - 2. Purple-colored lesions
  - 3. Thick, honey-colored crusts
  - 4. Clusters of fluid-filled vesicles
- **3.** Permethrin is prescribed for a child with a diagnosis of scabies. The nurse would give which instruction to the parents regarding the use of this treatment?
  - 1. Apply the lotion to areas of the rash only.



| RELATIVE PERCENTAGES OF AREAS AFFECTED BY GROWTH  |               |                |                |  |
|---|---------------|----------------|----------------|--|
| AREA  | AGE 10 YR     | AGE 15 YR      | YOUNG ADULT    |  |
| A = $\frac{1}{2}$ of head<br>B = $\frac{1}{2}$ of one thigh<br>C = $\frac{1}{2}$ of one leg | 5½<br>4½<br>3 | 4½<br>4½<br>3¼ | 3½<br>4¾<br>3½ |  |

- 2. Apply the lotion and leave it on for 6 hours.
- 3. Avoid putting clothes on the child over the lotion.
- 4. Apply the lotion to cool, dry skin at least 30 minures after bathing.
- **4.** The school nurse has provided an instructional session about impetigo to parents of the children attending the school. Which statement, if made by a parent, i address a need for further instruction?
  - 1. "It is emery contagious."
  - **2.** "It is most common in humid weather."
  - **3.** "Lesions most often are located on the arms and chest."
  - **4.** "It might show up in an area of broken skin, such as an insect bite."
- 5. The clinic nurse is reviewing the pediatrician's prescription for a child who has been diagnosed with lice. Lindane shampoo has been prescribed for the child. The nurse questions the prescription if which is noted in the child's record?
  - 1. The child is 18 months old.
  - 2. The child is being bottle-fed.
  - **3.** A sibling is using lindane for the treatment of lice.
  - **4.** The child has a history of frequent respiratory infections.

# CHAPTER 31



## **Hematological Problems**

Contributor: Necole Leland, DNP, RN, PNP, CPN

## PRIORITY CONCEPTS Perfusion: Cafety

#### I. Sickle Cell Anemia

#### A. Description

- 1. Sickle cell anemia constitutes a group of diseases termed *hemoglobinopathies*, in which hemoglobin A is partly or completely replace? Ly abnormal sickle hemoglobin S.
- **2.** It is caused by the inheritance of a gene for a structurally abnormal portion of the head globin chain.
- **3.** Risk factors include having parents heterozygous for hemoglobin S or being of African American descent.
- **4.** For screening purposes, the sickle turbidity test (Sickledex) is frequently used because it can be performed on blood from a fingerstick and yields accurate results in 3 minutes. However, if the test result is positive, hemoglobin (Hgb) electrophoresis is necessary to distinguish between children with the trait and those with the disease.
- **5.** Hemoglobin S is sensitive to changes in the oxygen content of the red blood cell.
- **6.** Insufficient oxygen causes the cells to assume a sickle shape, and the cells become rigid and clumped together, obstructing capillary blood flow (Fig. 31.1).
- **7.** The clinical manifestations occur primarily as a result of obstruction caused by sickled red blood cells and increased red blood cell destruction.
- **8.** Situations that precipitate sickling include fever, dehydration, and emotional or physical stress; any condition that increases the need for oxygen or alters the transport of oxygen can result in sickle cell crisis (acute exacerbation).
- **9.** Sickle cell crises are acute exacerbations of the disease, which vary considerably in severity and

- frequency; these include vaso-occlusive crisis, splenic sequestration, hyperhemolytic crisis, and aplastic crisis.
- **10.** The sickling response is reversible under conditions of adequate oxygenation and hydration; after repeated sickling, the cell becomes permanently sickled.
- 11. An interprofessional approach to care is needed, and care focuses on the prevention (preventing exposure to infection and maintaining normal hydration) and treatment (hydration, oxygen, pain management, and bed rest) of the crisis.
- **B.** Assessment of the crisis (Box 31.1)
- C Ipt ....tions
  - 1. Jaintain adequate hydration and blood flow through oral and intravenously (IV) administered fluids. Electrolyte replacement is also provided as needed; without adequate hydration, pain ... not be controlled.
  - **2.** Admiring oxygen and blood transfusions as presembed to increase tissue perfusion; exchange transfusions, which reduce the number of circulating sickle cells and the risk of complications, may also be prescribed.
  - **3.** Administer analgesics as prescribed (around the clock).
  - **4.** Assist the child to assume a comfortable position so that the child keeps the extremities extended to promote venous return; elevate the head of the bed no more than 30 degrees, avoid putting strain on painful joints, and do not raise the knee gatch of the bed.
  - **5.** Encourage consumption of a high-calorie, high-protein diet, with folic acid supplementation.
  - **6.** Administration of hydroxyurea, an antimetabolite, which helps to prevent the formation of











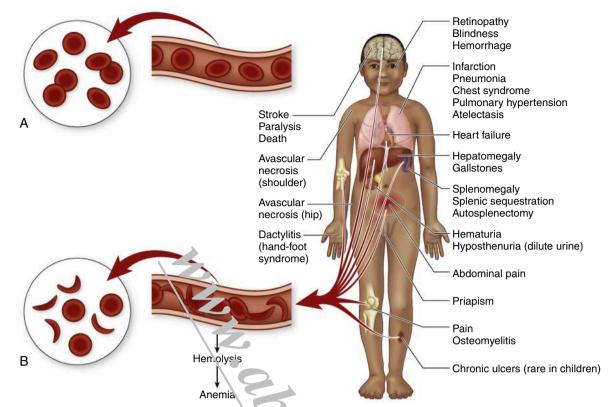


FIG. 31.1 Differences between effects of (A) normal red block ells and (B) sickled red blood cells on circulation, with related complications.

#### **BOX 31.1** Sickle Cell Crisis

#### **Vaso-Occlusive Crisis**

Caused by stasis of blood with clumping of cells in the microcirculation, ischemia, and infarction

Manifestations: Fever; painful swelling of hands, feet, joints, or affected area; and abdominal pain

#### **Splenic Sequestration**

Caused by pooling and clumping of blood in the spleen (hypersplenism)

Manifestations: Profound anemia, hypovolemia, and shock

#### **Hyperhemolytic Crisis**

Caused by an accelerated rate of red blood cell destruction over a short time

Manifestations: Anemia, jaundice, and reticulocytosis

#### **Aplastic Crisis**

Caused by diminished production and increased destruction of red blood cells, triggered by viral infection or depletion of folic acid

Manifestations: Profound anemia and pallor

- sickle-shaped red blood cells and to decrease the incidence of vaso-occlusive events.
- **7.** Administer antibiotics as prescribed to prevent infection.
- **8.** Monitor for signs of complications, including increasing anemia, decreased perfusion, and shock (mental status changes, pallor, vital sign changes).

- **9.** Instruct the child and parents about the early signs and symptoms of crisis and the measures to prevent crisis.
- **10.** Ensure that the child receives pneumococcal and meningococcal **vaccines** and an annual influenza vaccine, because of susceptibility to inaction secondary to functional asplenia.
- A splenectomy may be necessary for clients who experience recurrent splenic sequestration.
- 17. Inform parents of the hereditary aspects of the disorder.

Adminimenton of meperidine for pain is avoided because of the risk of normeperidine-induced seizures.

#### II. Hemophilia

#### **A.** Description

- Hemophilia refers to a group of bleeding disorders resulting from a deficiency of specific coagulation proteins.
- 2. Identifying the specific coagulation deficiency is important so that definitive treatment with the specific replacement agent can be implemented; aggressive replacement therapy is initiated to prevent the chronic crippling effects from joint bleeding.
- **3.** The most common types are factor VIII deficiency (hemophilia A or classic hemophilia) and factor IX deficiency (hemophilia B or Christmas disease).